Towards Edge-native Artificial Intelligence





Dr Ella Peltonen
University of Oulu
6G Flagship
ella.peltonen@oulu.fi

Dr Ashwin Rao
University of Helsinki
FCAI Flagship
ashwin.rao@helsinki.fi

Edge-native Artificial Intelligence

Real-time applications



Smarter networking



Security and privacy



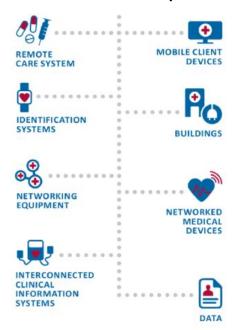
Application Areas

- City Scale Sensing
- Urban Computing
- Autonomous Vehicles

Environment Sensing



Healthcare Applications and Smart Hospitals



Transportation

Homes






















Offices









Cloud





Why AI on the edge?

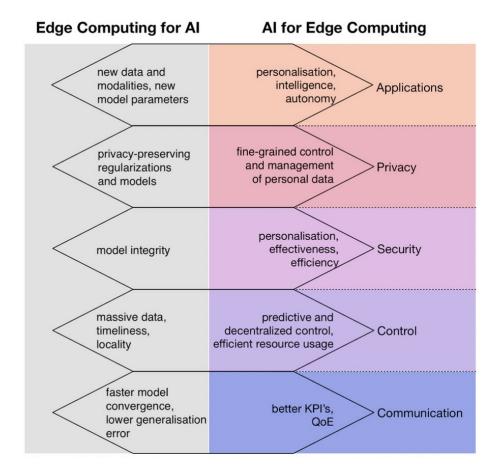
- **Real-time applications** -> local computing provides lower latency
- Smarter edge -> Al-driven decision making for networking
- **Security and privacy** -> user-control over computing environment
- Opens avenues for novel applications



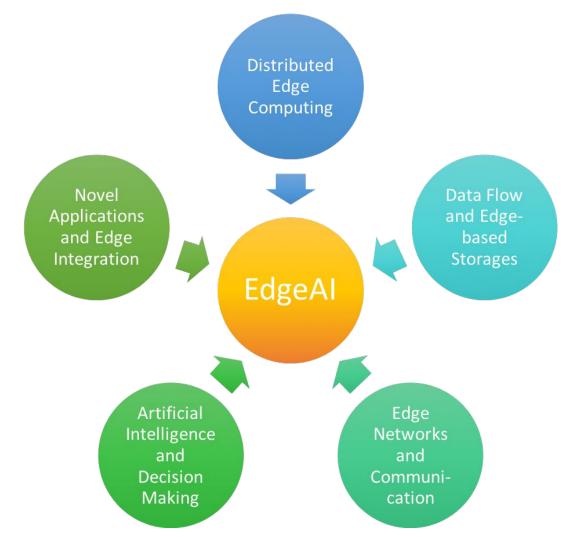
Al for Edge & Edge for Al

Real time decision making on

- 1. where to compute,
- 2. when to compute, and
- what to compute.

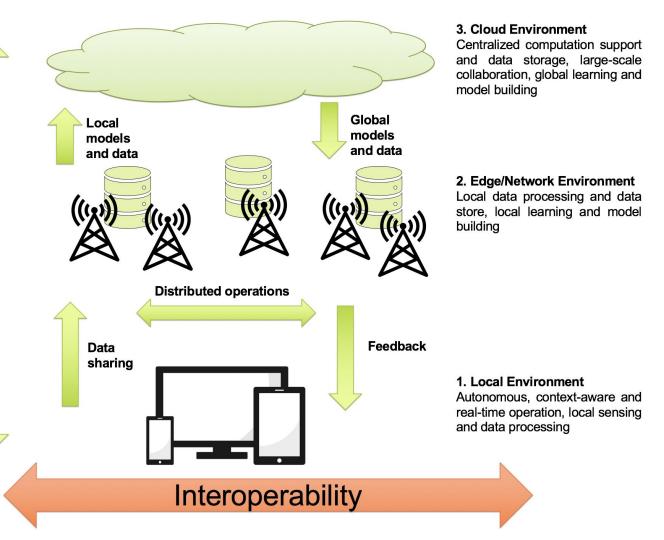


Enablers for Distributed Al in the Edge



The System Perspective

Hierarchy



Main Challenges

- Real-time data analytics over edge environments
- Dynamic and intelligent task distribution across the participating devices
- On-demand network re-modelling and topologies


Al is not just a toolbox for edge developers to implement

Edge is not just a system for Al developers to run their algorithms

Future Directions

EdgeAl Special Interest Group (SIG) between 6G and FCAl Flagships

- The first workshop in the beginning of February 2020
- Special tracks in 6G Summit in March 2020 (submission deadline 20.12.!)



Towards Edge-native Artificial Intelligence





Dr Ella Peltonen
University of Oulu
6G Flagship
ella.peltonen@oulu.fi

Dr Ashwin Rao
University of Helsinki
FCAI Flagship
ashwin.rao@helsinki.fi